

# **Premium Iron Ore**

... for green iron and steelmaking

The Australian Green Iron & Steel Forum, Perth 26 March 2025



### **Disclaimer**



#### **IMPORTANT NOTICE**

The purpose of this presentation is to provide general information about Magnetite Mines Limited ("MGT"). It is not recommended that any person makes any investment decision in relation to MGT based on this presentation. This presentation contains certain statements which may constitute "forward-looking statements". Such statements are only predictions and are subject to inherent risks and uncertainties which could cause actual values, results, performance or achievements to differ materially from those expressed, implied or projected in any forward-looking statements.

No representation or warranty, express or implied, is made by MGT that the material contained in this presentation will be achieved or prove to be correct. Except for statutory liability which cannot be excluded, each of MGT, its officers, employees and advisers expressly disclaims any responsibility for the accuracy or completeness of the material contained in this presentation and excludes all liability whatsoever (including in negligence) for any loss or damage which may be suffered by any person as a consequence of any information in this presentation or any error or omission therefrom. MGT accepts no responsibility to update any person regarding any inaccuracy, omission or change in information in this presentation or any other information made available to a person nor any obligation to furnish the person with any further information.

This presentation uses market data, industry forecasts and various projections obtained from industry reports and third-party commentary. There is no assurance that any of the projections or forward-looking statements contained in the third party reports or commentary will be achieved. The third party information is provided for illustrative and information purposes only and MGT has not independently verified any of the data used by the third parties. Estimates and industry forecasts and projections involve risks and uncertainties and are subject to change based on a number of factors, most of which are beyond the control of the Company

#### ADDITIONAL INFORMATION

This presentation should be read in conjunction with MGT's Annual Report at 30 June 2024 together with any announcements made by MGT in accordance with its continuous disclosure obligations arising under the Corporations Act 2001 (Cth). Any references to resources estimations should be read in conjunction with MGT's Mineral Resources statement for its magnetite projects at 9 June 2023 and subsequent releases to the Australian Securities Exchange as referenced.

MGT confirms that it is not aware of any new information or data that materially affects the information included in its ASX announcement made on 9 June 2023 and, in the case of estimates of mineral resources and ore reserves, that all material assumptions and technical parameters underpinning the estimates in the relevant market announcement continue to apply and have not materially changed. All amounts within this presentation are stated in Australian Dollars consistent with the functional currency of MGT, unless otherwise stated. Tables contained within this presentation may contain immaterial rounding differences.

All references used in this presentation are included on Slide 22.

#### **ACKNOWLEDGEMENT OF COUNTRY**

Magnetite Mines, our shareholders and our stakeholders acknowledge the Ngadjuri People as the Traditional Owners of the lands on which the Razorback Iron Ore Project is located. We respect their continuing custodianship of this Country, and their spiritual and cultural beliefs and practices.

## **Corporate overview (ASX:MGT)**

Skilled team with singular focus: Razorback Iron Ore Project development



#### **Board of Directors**



# Paul White Chair of the Board MBA, MAICD

- Background in driving organisational performance
- Former CEO of ASX-listed Brisbane Broncos (10 years)
- Executive experience with Anglo American and Xstrata



**Tim Dobson Managing Director** BAppSc (Ext.Metallurgy), GAICD, FAusIMM

- 36 years extensive international mining experience
- Track record of operating and transforming major projects
- ASX & international large JV executive leadership roles



**Simon Wandke Non-executive Director** BA Psych Mkt (Comm), GDip Corp Finance

- 40+ years mining and minerals industry experience
- Highly accomplished C-suite leader
- Former EVP and Global CEO of ArcelorMittal Mining

#### **Management**



**Trevor Thomas Director, Studies** MEarthSci (Hons), MAIG, MAusIMM

- 14 years exploration & resource development geologist
- Project management lead technical & feasibility studies
- Delivered Razorback Maiden Ore Reserve



#### **Gemma Brosnan Director, External Affairs** BA Journalism (Hons), DipInvRel (AIRA)

- Corporate comms / investor relations professional
- 20+ years extensive experience in UK & Australia.
- Prior journalist with London Evening Standard.



# Allan Kane Director, Sustainability BEnvMgmt (Hons), GradCert ProjMgmt, MAusIMM

- 15 years broad resources sector experience
- · Lead for sustainability and corporate ESG framework
- Previous roles with SA Department for Energy and Mining



## Why we must decarbonise

Our planet is being rapidly compromised by carbon emissions

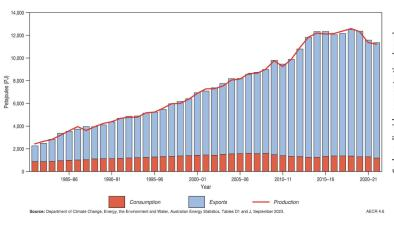


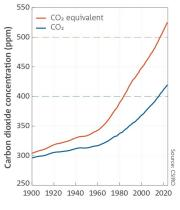


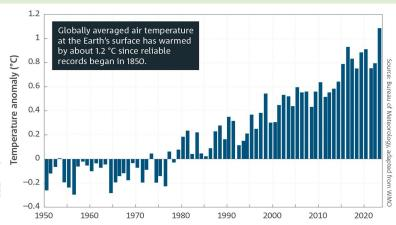
Australian coal production (1978 – 2021)

Atmospheric CO<sub>2</sub>

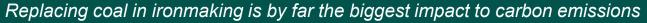
Global air temperature (1950 - 2024)



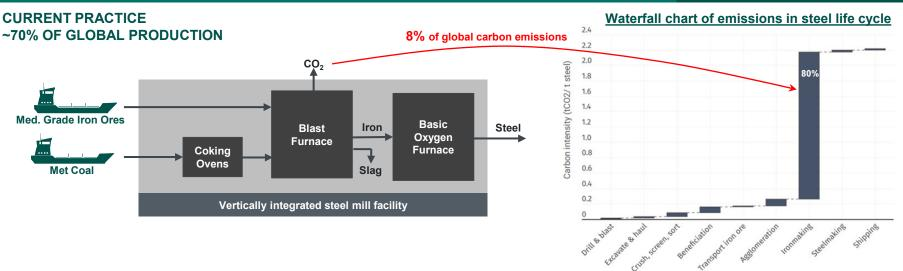




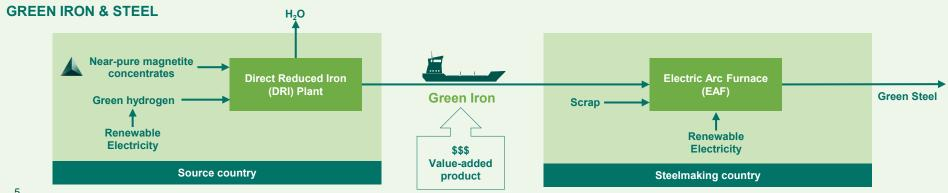
#### What is "Green Iron"?







Source: ACCR 'Forging pathways: Insights for the green steel transformation' (Apr 2024)



## Why is Green Iron important to Australia?

Australia has advantages that can be exploited economically



"It is in Australia's economic interest to make a swift transition to green iron, where our comparative advantage is clear"

> Deloitte, WWF Australia Mar 2025

#### **Comparative advantage**

 Australia has abundant magnetite and renewable energy resources compared to the major global steelmaking countries.

#### Massive value add opportunity

- Producing green iron creates an export opportunity by embedding renewable energy in an easily transported, pure iron product.
- A 2023 Accenture report suggests a green metals industry could deliver up to \$122 billion a year in export revenue to Australia's economy by 2040.

#### **Balancing the balance of trade**

- Australia's high standard of living has long been reliant on fossil fuel-based exports and lower grade iron ores.
- Replacing these over time with new, high value export products is essential to stop living standard decline.





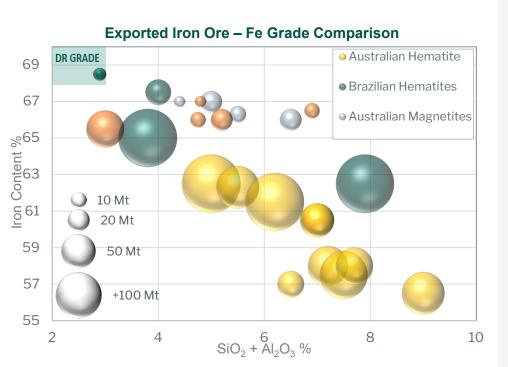
Recently announced \$1 billion Green Iron Fund

# Not all magnetite resources are suitable for Green Iron

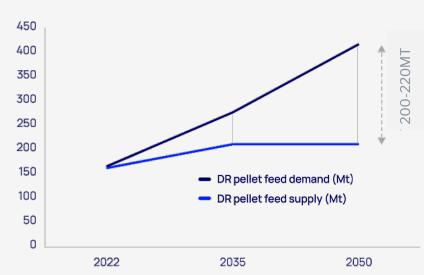
Razorback Project positioned to meet forecast demand



#### Razorback >68% Fe concentrates positioned in DR-grade range\*



#### High-grade iron ore demand-supply gap to increase



Source: Dazmin Consulting

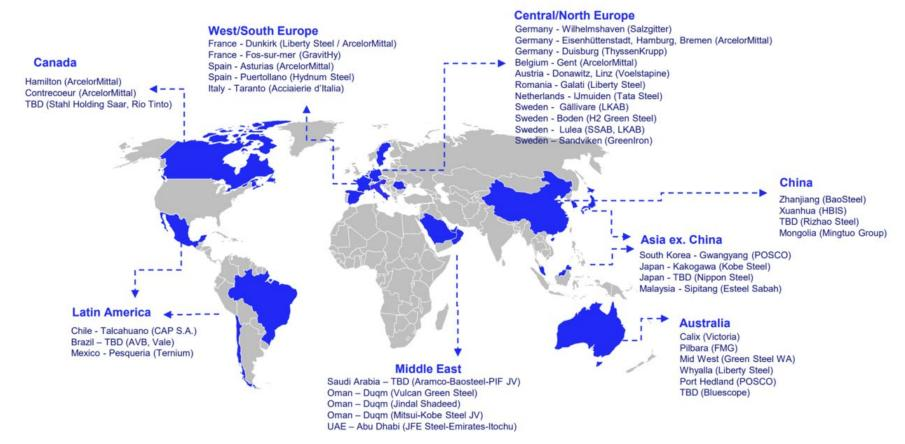
Source: Wood Mackenzie, "Metalmorphosis": How decarbonisation is transforming the iron and steel industry (Oct 2023)

<sup>\*</sup> Initial Razorback Project production phase target concentrate specification, subject to further testwork

## DRI growth is accelerating

Policy, investment and technology driving global transformation





## The South Australia advantage

SA is leading the way to a future green iron economy



#### **Attracting international investment**




### **Magnetite + Renewable Energy**

- ✓ Geopolitically stable mining jurisdiction
- **✓** Access to labour markets
- **✓** Abundant magnetite resources
- √ 100% renewable energy on grid by 2027
- **✓ SA Government Green Iron EOI in progress**
- **✓** Federal Government \$1bn Green Iron Fund

### Value adding

Australia's opportunity can be realised through collaboration and investment in green iron hubs



Exporting Razorback DR Grade Concentrates



Exporting Razorback DR pellets



Exporting HBI 'Green Iron'

03

Razorback DR-grade ore essential supply to each step in the value chain

### **Green Iron SA consortium formed**

Accelerating South Australia's Green Iron opportunity





Green Iron SA plans to transform the strategic location of Port Pirie into a green iron production & export hub⁵



- Development of the Razorback Iron Ore Project
- Delivery of 5Mtpa DR-Grade iron concentrates



- Project management and engineering services
- Technical and economic feasibility assessments



- Port handling and logistics
- Port and supporting infrastructure development



- Rail operations, handling and logistics
- Rail and supporting infrastructure development



### Razorback: Expansive, soft, outcropping iron ore

South Australia's Braemar Iron Formation – a globally significant magnetite province





#### The Braemar advantage

- Outcropping ore: very low strip ratio
- Siltstone-hosted iron ore, not BIF<sup>a</sup>
- Soft relative to WA magnetite ores
- Concentrates to **premium grade** iron ore
- Undeveloped, low intensity pastoral country

#### **6 Billion Tonnes in Resources**

- **2,000km²** total iron ore tenements
- **110km** strike length
- 4.5Bt Razorback Resource<sup>1,b</sup> (JORC 2012 Indicated & Inferred)
- 1.5Bt Muster Dam Resource<sup>2</sup> (JORC 2012 Inferred)

#### **2 Billion Tonnes** in Reserves

 2.0Bt Razorback Ore Reserves<sup>3</sup> (JORC 2012 Probable)

a. BIF: Banded Iron Formation, common host geology for West Australian magnetite deposits

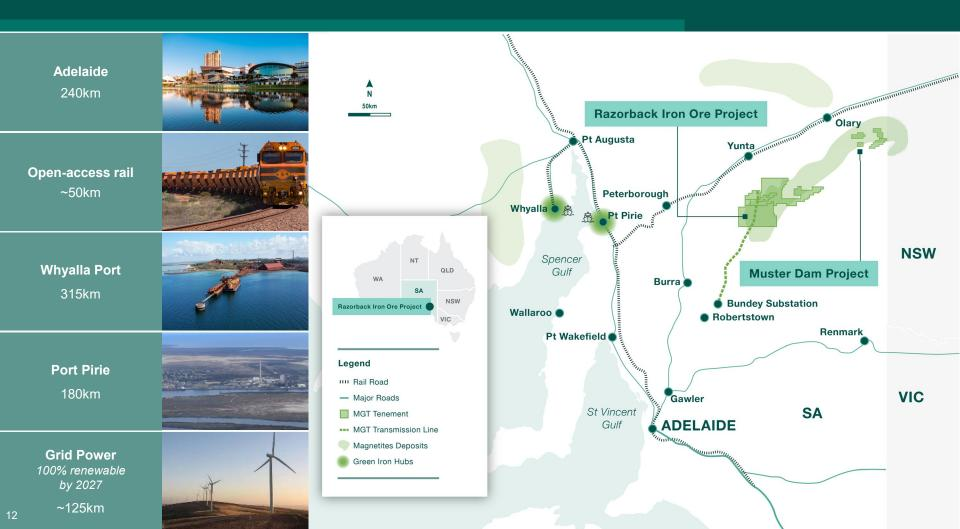
b. Combined Razorback, Iron Peak & Ironback Hill Mineral Resource Estimates

All 50km from open-access rail

# Outstanding project location in the undeveloped Braemar

MAGNETITE SECOND

Close to potential future green iron hubs at Whyalla & Port Pirie



# Mining Lease Proposal submitted – March 2025 Commences development journey for a 5Mtpa production facility





# Saline water processing breakthrough

Eliminating a key technical and cost risk via in-house innovation





#### **Pioneering work by MGT**

- DR-grade concentrates produced in saline water without quality compromise
- No change to flowsheet, only flotation process reagent changes
- Further metallurgical testwork now underway to prove the process on all Razorback ores



#### Significant potential benefits

If proven:

- Removes need for large desalination plant
- Significantly decreases capital costs
- Significantly decreases operating costs
- Simplifies approvals, potentially decreasing approvals time frame

Using seawater for magnetite processing is the potential key to unlocking the Braemar Iron Province





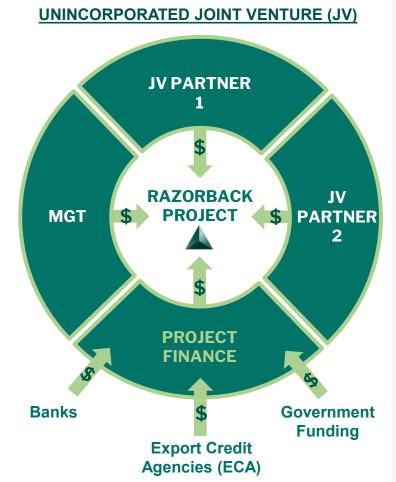
# Razorback Project financing approach

Joint venture with motivated offtakers





- Well-proven model for large
   Australian iron ore projects over many decades
- Shares capital burden and project risk amongst the parties
- Enables access to low-cost capital, reducing dilution to MGT shareholders













#### **Potential partners**

- World-class asset has attracted many global steel industry players
- JFE Shoji Heads of Agreement signed July 2024; deal negotiations well advanced
- Assessment in progress:
- Virtual data room access
- Site visits
- Due diligence



# **Magnetite Mines**

# Decarbonisation tailwind

- Australia's Green Iron opportunity underpinned by new State & Federal commitments
- Must be founded on highquality magnetite projects

# Razorback's superior project credentials

- Tier 1 location
- Close to port & rail
- 6 billion tonnes in Resources<sup>1,2,3</sup>
- 2 billion tonnes in Ore Reserves<sup>1</sup>

# Progressing to development

- Finalising strategic partnerships
- Experienced Board & management in place
- Progressing to Definitive Feasibility Study

# Substantial re-rating potential

- Project set for long life cash generation
- Very low MGT market cap relative to project value
- Project milestones ahead should close the gap




### References

- 1. ASX Announcement 09/02/23 Iron Peak Mineral Resource Significantly Improved
- 2. ASX Announcement 03/11/22 Muster Dam Mineral Resource Estimate
- 3. ASX Announcement 09/06/23 Iron Peak Deposit Maiden Ore Reserve
- 4. Metalmorphosis: How decarbonisation is transforming the iron and steel industry | Wood Mackenzie
- 5. Media Release 27 Feb 2024 Government of South Australia, Global call to arms for SA's push to decarbonise iron
- 6. Media Release 31 May 2024 Consultation underway on green metals industry | Ministers for the Department of Industry, Science and Resources
- 7. ASX Announcement 22 Oct 2024 Green Iron SA alliance launched for Green Iron revolution
- 8. Media release 20 Feb 2025 Albanese Government building Australia's green iron future
- 9. ASX Announcement 13/02/24 Partnership Positions Port Pirie as Future Green Iron Hub
- 10. ASX Announcement 22 Jul 2024 Green Iron grade concentrates produced using saline water
- 11. ASX Announcement 8 Jul 2024 Heads of Agreement with JFE Shoji Australia Pty



# Contact

gemma.brosnan@magnetitemines.com +61 8 8427 0516 www.magnetitemines.com



# **Appendix 1**

### Mineral Resources and Reserves<sup>1,3</sup>



Razorback Iron Ore Project (Razorback & Iron Peak deposits combined) <sup>a</sup>									
Classification	Tonnes (Mt)	Mass Rec %	Fe %	SiO <sub>2</sub> %	Al <sub>2</sub> O <sub>3</sub> %	P %	LOI %	Magnetite %	
Indicated	1,675	15.95	18.36	48.02	8.06	0.18	5.46	15	
Inferred	1,570	16.09	17.74	48.6	8.23	0.18	5.53	15.6	
Sub-total	3,245	16.02	18.06	48.3	8.15	0.18	5.49	15.3	

Results presented at 11% eDTR cutoff

Ironback Hill*b								
Classification	Tonnes (Mt)	Mass Rec %	Fe %	SiO <sub>2</sub> %	Al <sub>2</sub> O <sub>3</sub> %	P %	LOI %	Magnetite %
Inferred	1,187	-	23.2	44.4	7.2	0.21	5.4	12.9

No cut-off applied to results

Muster Dam Iron Ore Project*c									
Classification	Tonnes (Mt)	Mass Rec %	Fe %	SiO <sub>2</sub> %	Al <sub>2</sub> O <sub>3</sub> %	P %	LOI %	Magnetite %	
Inferred	1,550	15.2	18.7	49.6	8.8	0.2	2.8	-	

Results presented at 10% eDTR cutoff

Combined Mineral Resource Estimate									
Tonnes (Mt)	Mass Rec %	Fe %	SiO <sub>2</sub> %	Al <sub>2</sub> O <sub>3</sub> %	P %	LOI %	Magnetite %		
5,982	-	19.4	48.1	8.2	0.2	4.8	-		
	Tonnes (Mt)	Tonnes (Mt) Mass Rec %	Tonnes (Mt) Mass Rec % Fe %	Tonnes (Mt) Mass Rec % Fe % SiO <sub>2</sub> %	Tonnes (Mt) Mass Rec % Fe % SiO <sub>2</sub> % Al <sub>2</sub> O <sub>3</sub> %	Tonnes (Mt) Mass Rec % Fe % SiO <sub>2</sub> % Al <sub>2</sub> O <sub>3</sub> % P %	Tonnes (Mt) Mass Rec % Fe % SiO <sub>2</sub> % Al <sub>2</sub> O <sub>3</sub> % P % LOI %		

Results presented as weighted averages of items A, B and C

Razorback Iron Ore Project Ore Reserve*							
Classification	Ore (Mt)	Mass Rec %	Concentrate				
Probable	1,977	14.6	68.5				

Ore Reserves are a sub-set of Razorback Iron Ore Project Indicated Mineral Resource Estimate.\*The Company confirms that it is not aware of any new information or data that materially affects the information included in the original market announcements below, and in the case of estimates of Mineral Resources and Ore Reserves, that all material assumptions and technical parameters underpinning the estimates in the relevant market announcements continue to apply and have not materially changed. The Company confirms that the form and context in which the Competent Person's findings are presented have not been materially modified from the original market announcements. Tonnages and grades presented above are estimates of in-situ rock characteristics.